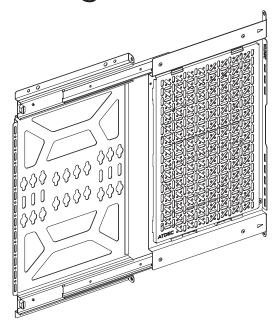


Sliding Media Storage Panel



COMPONENT CHECKLIST







B M4x5mm Security Screw (x2)

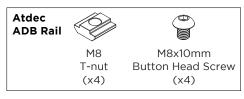


M5 Flat Washer (x20)

EXAMPLE MOUNTING FASTENER

- ! Panel mounting fasteners are **NOT supplied** with the product.
- ! Professional installer to ensure correct mounting fastener type, location & quality to suit structure where storage panel is installed.







REQUIRED TOOLS

- Phillips Head Screwdriver
- Power Drill
- Suitable Drill Bit
- Spirit Level
- 5mm Allen Key

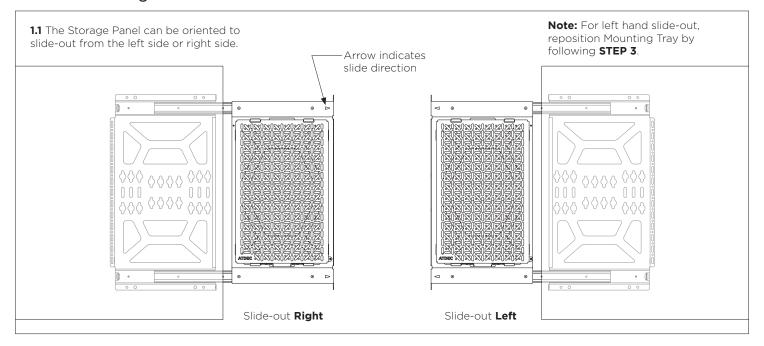
WEIGHT RANGE

0 - 8kg (0 - 17.5lb)

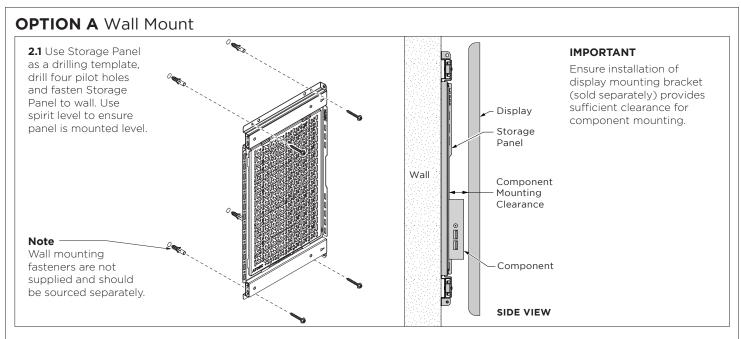
IMPORTANT INFORMATION

- ! Please ensure this product is installed as per these installation instructions.
- ! Please ensure combination of display, display mounting bracket and AD-AC-PS provide sufficient clearance for component mounting and sliding movement.
- ! This product is compatible with Atdec ADB series rail.
- ! The manufacturer accepts no responsibility for incorrect installation.
- ! Failure to mount this product correctly may cause serious injury/death during or following installation.
- ! This product should only be installed by professional installers of good mechanical aptitude, who have experience with basic building construction, and fully understand these instructions and the consequences of incorrect installation.
- ! Check load capacity of wall prior to installation. Failure to provide adequate structural strength for this product can result in serious personal injury or damage to equipment. It is professional installer's responsibility to ensure suitable structural capacity of wall (including appropriate safety factor) to support total weight of all equipment being mounted. Reinforce the wall structure and consult a structural engineer where required.
- ! Drilling into electrical wires can cause death use appropriate equipment and caution when drilling holes into walls to avoid electrical cables, water pipes and gas pipes. Do not drill into structures unless you have established it's safe to do so.
- ! Product not suitable for use outdoors.

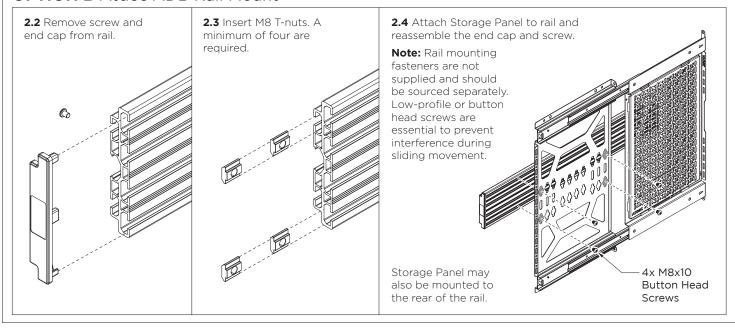
1. Choose Storage Panel Orientation



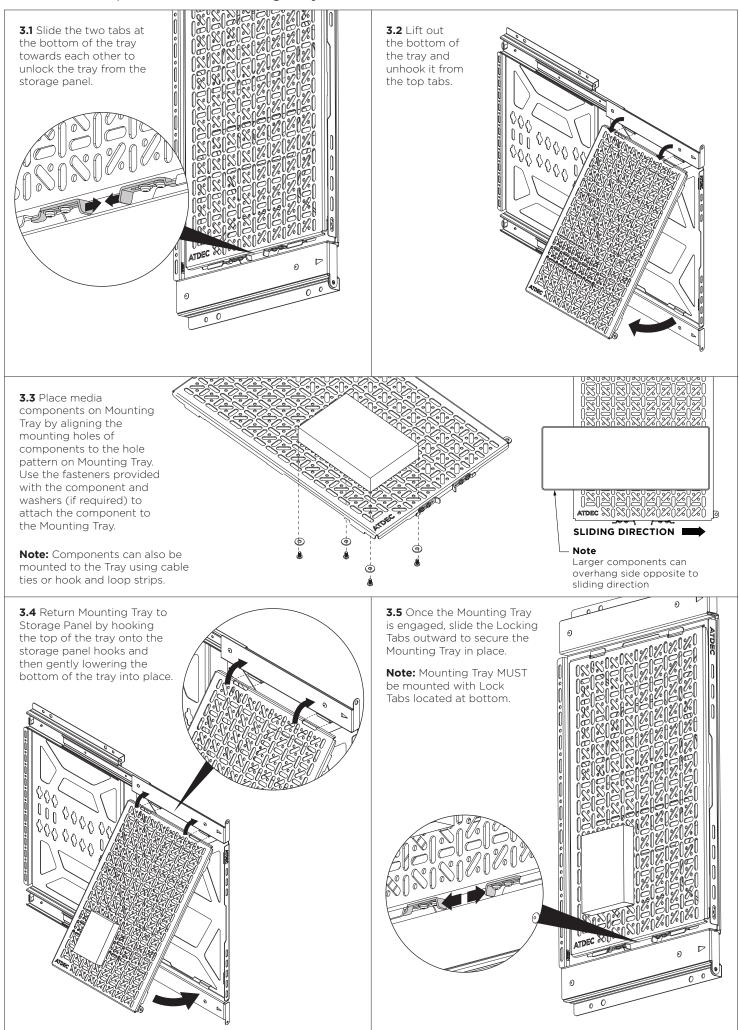
2. Mount Storage Panel



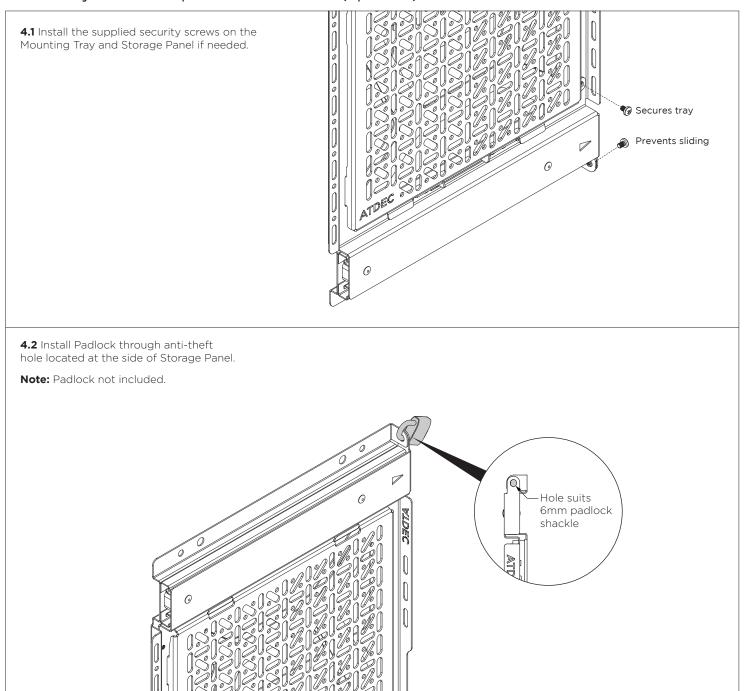
OPTION B Atdec ADB Rail Mount



3. Attach components to Mounting Tray



4. Security screw and padlock installation (optional)



5. Cable Management

